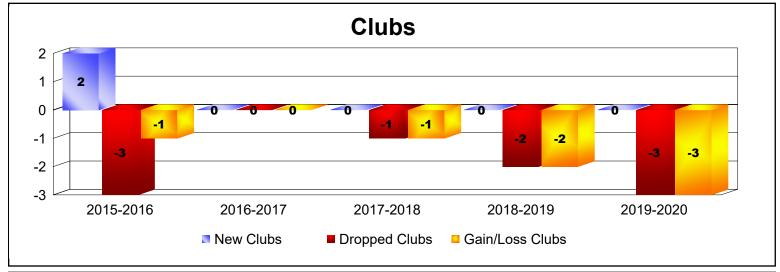
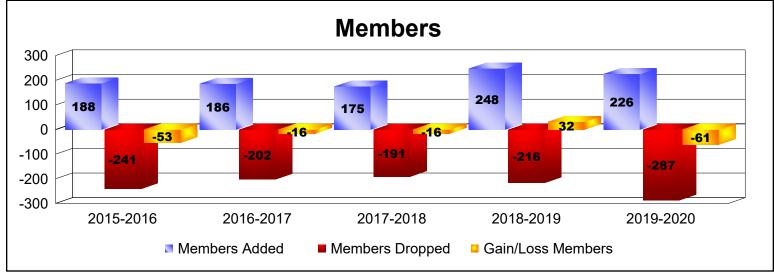
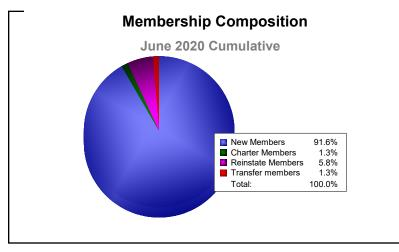
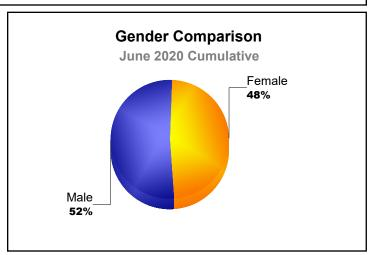
District 20 R2 As of June 2020 Cumulative

Year	New Clubs	Dropped Clubs	Gain/ Loss Clubs	New Members	Charter Members	Reinstate Members	Transfer Members	Total Member Added	Total Members Dropped	Gain/ Loss Members
2015-2016	2	-3	-1	103	75	6	4	188	-241	-53
2016-2017	0	0	0	180	4	2	0	186	-202	-16
2017-2018	0	-1	-1	163	4	5	3	175	-191	-16
2018-2019	0	-2	-2	209	16	3	20	248	-216	32
2019-2020	0	-3	-3	207	3	13	3	226	-287	-61
Average	0	-2	-1	172	20	6	6	205	-227	-23









MBR0065 Page 1 of 1 7/7/2020 3:47:33AM